

## WATERCHECK AND WATERCHECK WITH PESTICIDES SAMPLING INSTRUCTIONS



Please read all of the instructions before starting.



Freeze the blue ice pack. After the blue ice pack has been in your freezer for at least 8 hours, you can collect your water sample from an appropriate water faucet or spigot. If the spout has a strainer or aerator, remove it prior to sampling.





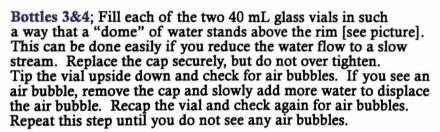


Samples must be shipped the same day they are collected via guaranteed next day delivery and must be collected after 1:00 p.m. EST to minimize time in transit. Do not collect and/or ship your samples on a Friday, Saturday, Sunday, or the day before a National Holiday.

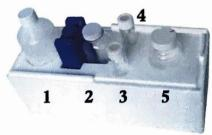
Fill all of the bottles, in order from 1 to 5 as shown in the picture to the right.


Bottle 1; Fill the 500 mL plastic bottle to the shoulder and replace the cap securely.

Bottle 2; Fill the 125 mL square glass bottle to the shoulder and replace the cap securely.



Bottle 5; Before filling this bottle, disinfect the end and inside of the faucet spout using rubbing alcohol. After the faucet spout has been disinfected, flush it by running the water for at least one minute. Remove the red tabbed plastic seal on the 125 mL plastic bottle. Do not touch the inside of the bottle or the inside of the cap. This bottle contains preservative. Do not rinse the preservative out of the bottle. Fill the bottle between the 100 mL and 120 mL fill lines. Do not fill any less or more as this will impact the analysis. [see picture]. Replace the cap securely making sure not to touch the inside of the bottle or the inside of the cap.









Complete the enclosed lab form, making sure to indicate the collection date and time you sampled, type of water, and sample identification (e.g. kitchen sink, well head, etc.) Return the blue ice pack to the kit and place the kit back in the cardboard box with the completed lab form

the completed lab form.





Ed Mational Testing Laboratories, Ltd.  Quality stream mations 1000-000-7507	Order Receipt - Informational Sample Order Namber Order Olde Product Verenthick
	au 10
	Page of Related
Proceed Recomm This Persons with 1-800-1400-TEST recomm commercial and Lagardy Product 100mm/max. Time Stategard On Landson	Broughs Navador   100 mm   100